
# English skills and reading Support Pack

Week beginning 13.07.20





### Focus: Non-Fiction

- The stimulus for this weeks work is Fairtrade.
- This links in really nicely to the work we are doing in Geography this term.
- We will begin the week by learning about what Fairtrade is and we will complete a reading comprehension.
- We will look at persuasive writing and we will produce a poster and a leaflet which gives information about Fair Trade later in the week

## Monday 13th July 2020





## Reading Comprehension

There are three levels of questions with one star being the simplest.

Remember to read the text carefully and use the information to answer the questions.

Remember where there is a line you need to answer in a full sentence.



runtrade Reducing Comprehension

#### Questions

- 1. Find and copy one word that means rich.
- 2. Farmers cannot make money unless... Tick one.
- they are given things for free.
- they are given a fair price.
- they are given lots of money.
- 3. In the sentence: Fairtrade also keeps farming sustainable so that crops can be grown year after year.

What does sustainable mean?

- 4. What does Fairtrade guarantee for cocoa bean farmers in Africa?
- 5. How many bananas sold in the UK are Fairtrade? Tick one.
  - O two in three
- O all of them
- one in three
- Why is it important to buy Fairtrade products? Explain in your own words.

# Tuesday 14th July 2020: Correcting Sentences

Tuesday 14th July

#### Correcting Sentences

The sentences below have many mistakes!

Write the sentences out <u>again</u>, <u>adding</u> in capital letters, full stops, question marks and commas. Also look out for the spelling mistakes too!

1.fairtrade foods <u>ar</u> important <u>becus</u> they help farmers to get a fayre price for <u>there</u> food?

- 2. Mi favourite fruits are bananas melons kiwi and grapes
- 3.  $\underline{i}$  will  $\underline{tri}$  and by more  $\underline{fairtrade}$  products  $\underline{wen}$  I go shopping?
- 4. Supermarkets <u>sel fairtrade</u> produce but <u>thay</u> are often More expensive.
- 5. food can travel meny miles befour it gets to the united kingdom.

6 wot is your favourite food and where <u>duz</u> it come from.

Can you write your own exclamation sentence?

In todays lesson I have created a worksheet that has lots of spelling mistakes and punctuation that is missing.

Look closely at the sentences and correct my mistakes.


#### Remind your child that:

- Each sentence needs to begin with a capital letter.
- Words in a list should be separated with a comma.
- Sentences beginning with what, where and why need a question mark at the end of the sentence.

# Wednesday 15th July 2020: Persuasive Writing

In todays lesson I want the children to understand what the word persuade means and the techniques a writer can use to persuade the reader.

This will help the children because tomorrow I want them to produce a leaflet of their own.



Writing to Persuade

When you are writing to persuade, you are trying to convince your reader to do something or to buy something. You can do this by using your words

Can you think of a time

when you read or heard something really

persuasive?


to encourage or influence them.

# Thursday 16th July 2020: Producing a Fairtrade leaflet

I have a attached a power-point for todays lesson it gives us lots of information about Fairtrade and explains the important things we need to remember when producing a leaflet.


I would then like you to use a template to produce your own leaflet.





# Friday 17th July 2020: Producing a Fairtrade Poster







# Friday 17th July 2020: Producing a Fairtrade Poster

Today I would like the children to be as creative as possible and create a Fairtrade poster.

Try to include all of the following features:

Title
Heading
Sub-heading
Pictures
Photographs
Use of colour

Try to include as many facts as possible.

